


SELECTING

PLANTS

FOR

POLLINATORS



A REGIONAL GUIDE FOR FARMERS, LAND MANAGERS, AND GARDENERS IN THE

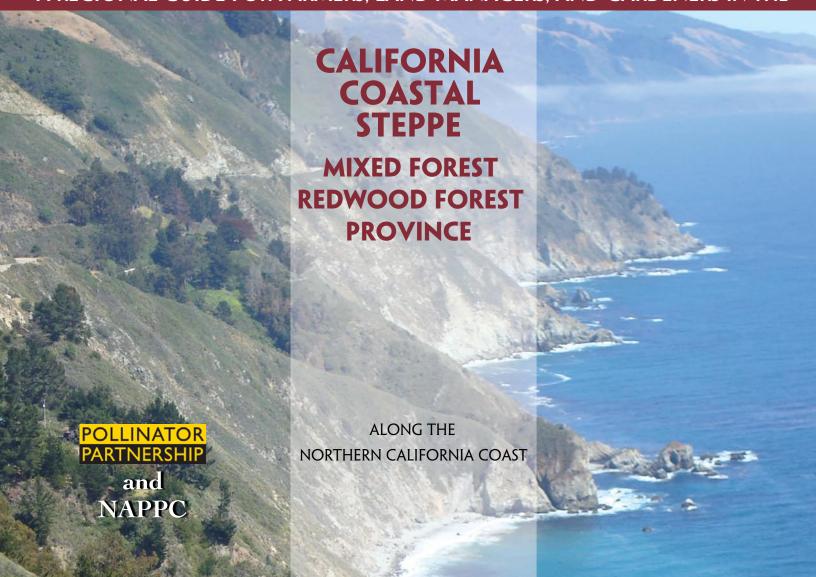


TABLE OF CONTENTS

WHY SUPPORT POLLINATORS?	4
GETTING STARTED	5
CALIFORNIA COASTAL STEPPE	6
MEET THE POLLINATORS	8
PLANT TRAITS	10
DEVELOPING PLANTINGS	12
FARMS	13
PUBLIC LANDS	14
HOME LANDSCAPES	15
BLOOM PERIODS	16
PLANTS THAT ATTRACT POLLINATORS	18
HABITAT HINTS	20
CHECKLIST	22
RESOURCES AND FEEDBACK	23

This is one of several guides for different regions in the United States. We welcome your feedback to assist us in making the future guides useful. Please contact us at feedback@pollinator.org

Cover: Northern California coastline by Marguerite Meyer

SELECTING PLANTS FOR POLLINATORS

A REGIONAL GUIDE FOR FARMERS, LAND MANAGERS, AND GARDENERS

IN THE

ECOLOGICAL REGION OF THE

CALIFORNIA COASTAL STEPPE

MIXED FOREST

REDWOOD FOREST PROVINCE

ALONG THE NORTHERN CALIFORNIA COAST

A NAPPC AND POLLINATOR PARTNERSHIP™ PUBLICATION

This guide was funded by the National Fish and Wildlife Foundation, the C.S. Fund, the Plant Conservation Alliance, the U.S. Forest Service, and the Bureau of Land Management with oversight by the Pollinator PartnershipTM (www.pollinator.org), in support of the North American Pollinator Protection Campaign (NAPPC–www.nappc.org).

WHY SUPPORT POLLINATORS?

CELUS TO THE PROPERTY OF THE P

In their 1996 book, The Forgotten Pollinators, Buchmann and Nabhan estimated that animal pollinators are needed for the reproduction of 90% of flowering plants and one third of human food crops. Each of us depends on these industrious pollinators in a practical way to provide us with the wide range of foods we eat. In addition, pollinators are part of the intricate web that supports the biological diversity in natural ecosystems that helps sustain our quality of life. In the wilderness of California's Coastal Steppe, Mixed Forest, and Redwood Forest Province, abundant and healthy populations of pollinators increase biodiversity and wildlife food sources.

Redwood forests, distinctive to this province, harbor a diversity of pollinators, including a number of invertebrate species that are specialists on habitats modified by old groves. Given the propensity of species in these invertebrate groups for very restricted ranges, and the virtual elimination of mature forests in this ecoregion, numerous pollinators are severely at risk.

Redwoods rank among the most resilient trees on earth, but the impact of deforestation from the previous century, and the edge effects of continued logging in surrounding watersheds (severe flooding and sedimentation), exacerbated by the conversion of coastal grasslands to agriculture or rangelands, and urbanization, have reduced all vegetation types in protected lower elevation groves. The plants and animals dependent on the shade, soil moisture, shelter, and interrelated life of the old growth ecosystem in this province are declining due to the threat of this habitat loss.

It is imperative that we take immediate steps to help pollinator populations thrive. The beauty of the situation is that by supporting pollinators' need for habitat, we support our own needs for food and support diversity in the natural world.

Thank you for taking time to consult this guide. By adding plants to your landscape that provide food and shelter for pollinators throughout their active seasons and by adopting pollinator friendly landscape practices, you can make a difference to both the pollinators and the people that rely on them.

Laurie Davies Adams Executive Director Pollinator Partnership

Jamie Davies Adams

FARMING FEEDS

THE WORLD, AND

WE MUST REMEMBER

THAT POLLINATORS

ARE A CRITICAL

LINK IN OUR FOOD

SYSTEMS."

-- PAUL GROWALD, CO-FOUNDER, POLLINATOR PARTNERSHIP





THIS REGIONAL GUIDE IS just one in a series of plant selection tools designed to provide information on how individuals can influence pollinator populations through choices they make when they farm a plot of ground, manage large tracts of public land, or plant a garden. Each of us can have a positive impact by providing the essential habitat requirements for pollinators including food, water, shelter, and enough space to allow pollinators to raise their young.

Pollinators travel through the landscape without regard to property ownership or state boundaries. We've chosen to use R.G. Bailey's classification system to identify the geographic focus of this guide and to underscore the connections between climate and vegetation types that affect the diversity of pollinators in the environment.


Bailey's Ecoregions of the United States, developed by the United States Forest Service, is a system created as a management tool and is used to predict responses to land management practices throughout large areas. This guide addresses pollinator-friendly land management practices in what is known as the California Coastal Steppe, Mixed Forest, and Redwood Forest Province.

Confined to the coast, this 4,600 square mile province is primarily composed of low mountains with instances of narrow coastal plain, gently sloping marine terraces, and a few broad valleys extending no farther than 35 miles inland through the mountains. The climate is characterized by a cool-summer subtype of the Mediterranean dry-summer subtropical. Annual temperature remains consistent, averaging between 50° to 55°F, reflecting the powerful influence of the cold California sea current with its cool marine layer. Annual rainfall ranges from 40 to 100 inches, and days with dense fogs are greater here, on average, than in any other place in the United States.

This province is characterized by redwood, Douglass fir, and other conifers such as hemlock and cedar. A well developed understory is dominated by Pacific rhododendrons and western azaleas, and includes ferns and shrubs. Grasslands cover the headlands, pines-cypress forest can be found on a narrow, patchy coastal belt, and inland, south facing mountain slopes are covered by mixed forest, including tan oak, coast live oak, and madrone.

Long before there were homes and farms in this area, the original, natural vegetation provided continuous cover and adjacent feeding opportunities for wildlife, including pollinators. In choosing plants, aim to create habitat for pollinators that allow adequate food shelter, and water sources. Most pollinators have very small home ranges. You can make a difference by understanding the vegetation patterns of the farm, forest, or neighbor's yard adjacent to you and by making planting choices that support the pollinators' need for food and shelter as they move through the landscape.

UNDERSTANDING THE CALIFORNIA COASTAL STEPPE

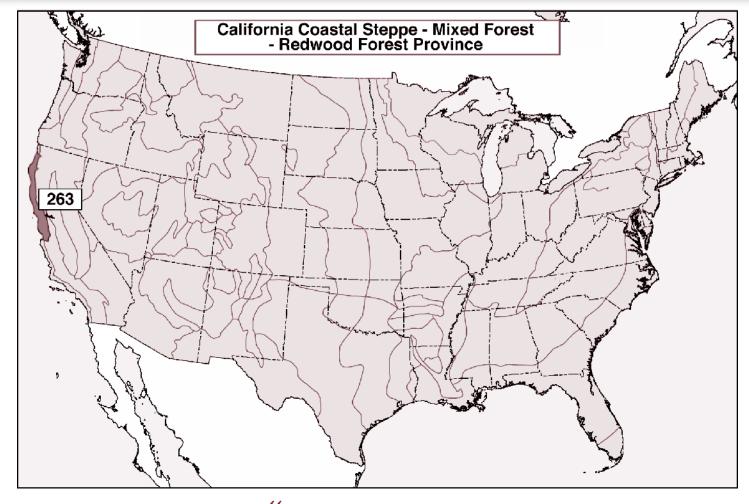


- This region is designated number 263 in the Baileys'
 Ecosystem Provinces. To see a map of the provinces go to:
 www.fs.fed.us/colorimagemap/ecoreg1_provinces.html
- Not sure about which bioregion you live or work in? Go to www.pollinator.org and click on Ecoregion Locator for help.
- 34,600 square miles along the Northern California coast.
- **%** Primarily low mountains.
- Elevations ranging from sea level to below 3,000 feet.
- **%** Average annual temperature range from 50° to 55°F.
- X Average year-round precipitation between 40-100 inches.
- **SUSDA Hardiness Zones 10a-11.**

CHARACTERISTICS

- Moderated by low coastal ranges that extend seaward into sloping marine terraces and inland into a few broad valleys.
- **%** Common tree species include redwood, Douglass fir, hemlock, and cedar.
- **%** Less than four percent of the original extent of virgin redwood forest remains, and only a little more than half of this is protected.





The California Coastal Steppe
- Mixed Forest - Redwood Forest
Province includes
4,600 square miles along the
Northern California coast.

ADDING NATIVE PLANTINGS IN RIPARIAN AREAS

TO IMPROVE POLLINATOR HABITAT MAKES

SENSE IN ADVANCING OUR FAMILY FARM'S

CONSERVATION AND ECONOMIC OBJECTIVES,

ENHANCING BENEFICIAL WILDLIFE AND

IMPROVING POLLINATION IN OUR ORCHARD

AND GARDEN.

--LEE MCDANIEL, FARMER AND PRESIDENT, NATIONAL ASSOCIATION OF CONSERVATION DISTRICTS

MEET THE POLLINATORS



Green hairstreak butterfly.

Two bees at a flower.



WHO ARE THE POLLINATORS?

BEES

Most of us are familiar with the colonies of honey bees that have been the workhorses of agricultural pollination for years in the United States. They were imported from Europe almost 400 years ago.

There are nearly 4000 species of native ground and twig nesting bees in the U.S. Some form colonies while others live and work a solitary life. Native bees currently pollinate many crops and can be encouraged to do more to support agricultural endeavors if their needs for nesting habitat are met and if suitable sources of nectar, pollen, and water are provided. Bees have tongues of varying lengths that help determine which flowers they can obtain nectar and pollen from.

The bumble bee (Bombus spp.) forms small colonies, usually underground. They are generalists, feeding on a wide range of plant material from February to November and are important pollinators of tomatoes. The sweat bee (family Halictidae) nests underground. Various species are solitary while others form loose colonies.

Solitary bees include carpenter bees (*Xylocopa* spp.), which nest in wood; digger, or polyester bees (*Colletes* spp.), which nest underground; leafcutter bees (*Megachile* spp.),

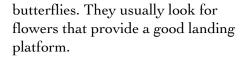
which prefer dead trees or branches for their nest sites; and mason bees (*Osmia* spp.), which utilize cavities that they find in stems and dead wood. Cactus bees (*Diadasia* spp.) are also solitary ground nesters.

BUTTERFLIES

Gardeners have been attracting butterflies to their gardens for some time. These insects tend to be eye-catching, as are the flowers that attract them. Position flowering plants where they have full sun and are protected from the wind. Also, you will need to provide open areas (e.g. bare earth, large stones) where butterflies may bask, and moist soil from which they may get needed minerals. By providing a safe place to eat and nest, gardeners can also support the pollination role that butterflies play in the landscape. It might mean accepting slight damage to the plants, known as host plants, that provide food for the larval stage of the butterfly.

A diverse group of butterflies are present in garden areas and woodland edges that provide bright flowers, water sources, and specific host plants. Numerous trees, shrubs, and herbaceous plants support butterfly populations.

Butterflies are in the Order *Lepidoptera*. Some of the species in the Northern California Coast are tortoiseshell, Monarch, green hairstreak, red admiral, common buckeye, and satyr anglewing



Wet mud areas provide butterflies with both the moisture and minerals they need to stay healthy. Butterflies eat rotten fruit and even dung, so don't clean up all the messes in your garden!

MOTHS

Moths are most easily distinguished from butterflies by their antennae. Butterfly antennae are simple with a swelling at the end. Moth antennae differ from simple to featherlike, but never have a swelling at the tip. In addition, butterflies typically are active during the day; moths at night. Butterfly bodies are not very hairy, while moth bodies are quite hairy and more stout.

Moths, generally less colorful than butterflies, also play a role in pollination. They are attracted to flowers that are strongly sweet smelling, open in late afternoon or night, and are typically white or pale colored.

BEETLES

Over 30,000 species of beetles are found in the United States and many of them can be found on flower heads. Gardeners have yet to intentionally draw beetles to their gardens, possibly because beetle watching isn't as inspiring as butterfly or bird watching. Yet beetles do play a role in pollination.

Some have a bad reputation because they can leave a mess behind, damaging plant parts that they eat. Beetles are not as efficient as some pollinators. They wander between different species, often dropping pollen as they go.

Beetle pollinated plants tend to be large, strong scented flowers with their sexual organs exposed. They are known to pollinate Magnolia, sweetshrub (*Calycanthus*), paw paws, and yellow pond lilies.

FLIES

It may be hard to imagine why one would want to attract flies to the garden. However, like beetles, the number of fly species and the fact that flies are generalist pollinators (visit many species of plants), should encourage us all to leave those flies alone and let them do their job as pollinators.

Recent research indicates that flies primarily pollinate small flowers that bloom under shade and in seasonally moist habitats. The National Research Council's *Status of Pollinators in North America* study states that flies are economically important as pollinators for a range of annual and bulbous ornamental flowers.

Plants pollinated by the fly include the American pawpaw (Asimina triloba), dead horse arum (Helicodiceros muscivorus), skunk cabbage (Symplocarpus foetidus), goldenrod (Solidago spp.), and

members of the carrot family like Queen Anne's lace (*Daucus carota*).

BIRDS

Hummingbirds are the primary birds which play a role in pollination in North America. Their long beaks and tongues draw nectar from tubular flowers. Pollen is carried on both the beaks and feathers of different hummingbirds. The regions closer to the tropics, with warmer climates, boast the largest number of hummingbird species and the greatest number of native plants to support the bird's need for food. White-winged doves (Zenaida asiatica) are also pollinators of the saguaro cactus (Carnegeia gigantea) in the south central United States.

Bright colored tubular flowers attract hummingbirds to gardens throughout the United States. Hummingbirds can see the color red; bees cannot. Wildflowers growing in the California Coastal Steppe attract Anna's hummingbirds.

BATS

Though bats in the California Coastal Steppe are not pollinators, bats play an important role in pollination in the southwest where they feed on agave and cactus. The long-nosed bats' head shape and long tongue allows it to delve into flower blossoms and extract both pollen and nectar.

PLANT TRAITS



WHICH FLOWERS DO THE POLLINATORS PREFER?

NOT ALL POLLINATORS ARE found in each North American province, and some are more important in different parts of the United States. Use this page as a resource to understand the plants and pollinators where you live.

Plants can be grouped together based on the similar characteristics of their flowers. These floral characteristics can be useful to predict the type of pollination method or animal that is most effective for that group of plants. This association between floral characteristics and pollination method is called a pollination syndrome.

The interactions of animal pollinators and plants have influenced the evolution of both groups of organisms. A mutualistic relationship between the pollinator and the plant species helps the pollinator find necessary pollen and nectar sources and helps the plant reproduce by ensuring that pollen is carried from one flower to another.

Plant					
Trait	Bats	Bees	Beetles		
Color	Dull white, green or purple	Bright white, yellow, blue, or UV	Dull white or green		
Nectar guides	Absent	Present	Absent		
Odor	Strong musty; emitted at night	Fresh, mild, pleasant	None to strongly fruity or fetid		
Nectar	Abundant; somewhat hidden	Usually present	Sometimes present; not hidden		
Pollen	Ample	Limited; often sticky and scented	Ample		
Flower Shape	Regular; bowl shaped – closed during day	Shallow; have landing platform; tubular	Large bowl-like, Magnolia		

This chart and more information on pollinator syndromes can be found at:



AND THE POLLINATORS THEY ATTRACT

Pollinator

Birds	Butterflies	Flies	Moths	Wind
Scarlet, orange, red or white	Bright, including red and purple	Pale and dull to dark brown or purple; flecked with translucent patches	Pale and dull red, purple, pink or white	Dull green, brown, or colorless; petals absent or reduced
Absent	Present	Absent	Absent	Absent
None	Faint but fresh	Putrid	Strong sweet; emitted at night	None
Ample; deeply hidden	Ample; deeply hidden	Usually absent	Ample; deeply hidden	None
Modest	Limited	Modest in amount	Limited	Abundant; small, smooth, and not sticky
Large funnel like; cups, strong perch support	Narrow tube with spur; wide landing pad	Shallow; funnel like or complex and trap-like	Regular; tubular without a lip	Regular; small and stigmas exerted

http://www.fs.fed.us/wildflowers/pollinators/syndromes.shtml

DEVELOPING LANDSCAPE PLANTINGS THAT PROVIDE POLLINATOR HABITAT

WHETHER YOU ARE A FARMER of many acres, land manager of a large tract of land, or a gardener with a small lot, you can increase the number of pollinators in your area by making conscious choices to include plants that provide essential habitat for bees, butterflies, moths, beetles, hummingbirds and other pollinators.

FOOD:

Flowers provide nectar (high in sugar and necessary amino acids) and pollen (high in protein) to pollinators.

Fermenting fallen fruits also provide food for bees, beetles and butterflies. Specific plants, known as host plants, are eaten by the larvae of pollinators such as butterflies.

- Plant in groups to increase pollination efficiency. If a pollinator can visit the same type of flower over and over, it doesn't have to relearn how to enter the flower and can transfer pollen to the same species, instead of squandering the pollen on unreceptive flowers.
- Plant with bloom season in mind, providing food from early spring to late fall. (see Bloom Periods pp.16-17)
- Plant a diversity of plants to support a variety of pollinators. Flowers of different color, fragrance, and season of bloom on plants of different heights will attract different pollinator species and provide pollen and nectar throughout the seasons.
- Many herbs and annuals, although

not native, are very good for pollinators. Mint, oregano, garlic, chives, parsley and lavender are just a few herbs that can be planted. Old fashioned zinnias, cosmos, and single sunflowers support bees and butterflies.

- Recognize weeds that might be a good source of food. For example, dandelions provide nectar in the early spring before other flowers open. Plantain is alternate host for the Baltimore Checkerspot.
- Learn and utilize Integrated Pest Management (IPM) practices to address pest concerns. Minimize or eliminate the use of pesticides.

SHELTER:

Pollinators need protection from severe weather and from predators as well as sites for nesting and roosting.

- Incorporate different canopy layers in the landscape by planting trees, shrubs, and different-sized perennial plants.
- Leave dead snags for nesting sites of bees, and other dead plants and leaf litter for shelter.
- Build bee boxes to encourage solitary, non-aggressive bees to nest on your property.
- Leave some areas of soil uncovered to provide ground nesting insects easy access to underground tunnels.
- Group plantings so that pollinators can move safely through the landscape protected from predators.
- Include plants that are needed

by butterflies during their larval development.

WATER:

A clean, reliable source of water is essential to pollinators.

- Natural and human-made water features such as running water, pools, ponds, and small containers of water provide drinking and bathing opportunities for pollinators.
- Ensure the water sources have a shallow or sloping side so the pollinators can easily approach the water without drowning.

Your current landscape probably includes many of these elements. Observe wildlife activity in your farm fields, woodlands, and gardens to determine what actions you can take to encourage other pollinators to feed and nest. Evaluate the placement of individual plants and water sources and use your knowledge of specific pollinator needs to guide your choice and placement of additional plants and other habitat elements. Minor changes by many individuals can positively impact the pollinator populations in your area. Watch for - and enjoy - the changes in your landscape!

• CAUTION: Remember that pesticides are largely toxic to pollinators. Extreme caution is warranted if you choose to use any pesticide. Strategically apply pesticides only for problematic target species.



CELUS TO THE REPORT OF THE PARTY OF THE PART

Incorporate different plants throughout the farm that provide food for native populations when targeted crops are not in flower.

Farmers have many opportunities to incorporate pollinator-friendly land management practices on their land which will benefit the farmer in achieving his or her production goals:

- Manage the use of pesticides to reduce the impact on native pollinators. Spray when bees aren't active (just after dawn) and choose targeted ingredients.
- Carefully consider the use of herbicides. Perhaps the targeted weeds can provide needed food for pollinators.
- Minimize tillage to protect ground

nesting pollinators.

- Ensure water sources are scattered throughout the landscape.
- Choose a variety of native plants to act as windbreaks, riparian buffers, and field borders throughout the farm.
- Plant unused areas of the farm with temporary cover crops that can provide food or with a variety of trees, shrubs, and flowers that provide both food and shelter for pollinators.
- Check with your local Natural Resources Conservation Service (NRCS) office to see what technical and financial support might be available to assist you in your effort to provide nectar, pollen, and larval food sources for pollinators on your farm.

FOOD SUPPLIES FOR

BEES ARE CRITICAL

TO MAINTAINING

STRONG HIVES


FOR ALMOND

POLLINATION

THE FOLLOWING

WINTER.

DAN CUMMINGS,
 CHICO, CALIFORNIA
 ALMOND GROWER.



PUBLIC LANDS

FROM **HUMMINGBIRDS** TO BEETLES, TO BUTTERFLIES, **NATURE'S** POLLINATORS HELP KEEP MIDEWIN'S TALLGRASS PRAIRIE **RESTORATIONS FULL OF DIVERSE FLOWERING**

MONITORING
PROVIDES A KEY
MEASURE OF OUR
SUCCESS."

PLANTS. INSECT

-- LOGAN LEE PRAIRIE SUPERVISOR, MIDEWIN NATIONAL TALLGRASS PRAIRIE



Public lands are maintained for specific reasons ranging from high impact recreation to conservation. In the California Coastal Steppe, forests have been cut for timber and to allow for roads and other development attributed to the spread of urbanization north of San Francisco. Less disturbed natural areas can be augmented with plantings of native plant species. Existing plantings around buildings and parking areas should be evaluated to determine if pollinatorfriendly plants can be substituted or added to attract and support pollinators. Public land managers have a unique opportunity to use their plantings as an education tool to help others understand the importance of pollinators in the environment through signs,

brochures, and public programs. In an effort to increase populations of pollinators the land manager can:

- Inventory and become knowledgeable of local pollinators.
- Provide connectivity between vegetation areas by creating corridors of perennials, shrubs, and trees that provide pollinators shelter and food as they move through the landscape.
- Maintain a minimum of lawn areas that support recreational needs.
- Restrict the use of pesticides and herbicides.
- Provide water sources in large open areas.
- Maintain natural meadows and openings that provide habitats for sun-loving wildflowers and grasses.
- Remove invasive species and encroaching shrubs and trees.

HOME LANDSCAPES



"A GARDEN IS
ONLY AS RICH AND
BEAUTIFUL AS THE
INTEGRAL HEALTH
OF THE SYSTEM;
POLLINATORS
ARE ESSENTIAL TO
THE SYSTEM - MAKE
YOUR HOME THEIR
HOME."

-- DERRY MACBRIDE NATIONAL AFFAIRS AND LEGISLATION CHAIRWOMAN, GARDEN CLUB OF AMERICA Gardeners have a wide array of plants to use in their gardens. Native plants, plants introduced from years of plant exploration from around the world, and plants developed by professional and amateur breeders can be found in garden centers, in catalogs, and on web-sites. Use your knowledge of pollinator needs to guide your choices.

- Choose a variety of plants that will provide nectar and pollen throughout the growing season.
- Resist the urge to have a totally manicured lawn and garden. Leave bare ground for ground nesting bees. Leave areas of dead wood and leaf litter for other insects.
- Strive to eliminate the use of all pesticides.
- Find local resources to help you in your efforts. Contact your local county extension agent or native plant society. Visit your regional botanic gardens and arboreta.

The scale of your plantings will vary but it is important to remember that you are trying to provide connectivity to the landscape adjacent to your property. Don't just look within your property boundaries. If your neighbor's property provides an essential element, such as water, which can be utilized by pollinators visiting your land, you may be able to devote more space to habitat elements that are missing nearby. It is best to use native plants which have evolved to support the needs of specific native pollinators. Some pollinators, however, are generalists and visit many different plants, both native and non-native. Be sure that any non-native plants you choose to use are not invasive. Remember that specialized cultivars sometimes aren't used by pollinators. Flowers that have been drastically altered, such as those that are double or a completely different color than the wild species, often prevent pollinators from finding and feeding on the flowers. In addition, some altered plants don't contain the same nectar and pollen resources that attract pollinators to the wild types.

• CAUTION: Take time to evaluate the source of your plant material. You want to ensure you get plants that are healthy and correctly identified. Your local native plant society can help you make informed decisions when searching for plants.



BLOOM PERIODS

FOR THE CALIFORNIA COASTAL STEPPE

The following chart lists plants and the time they are in bloom throughout the growing seasons. Choose a variety of flower colors and make sure something is blooming at all times! Note for all charts: When more than one species of the same genus is useful, the genus name is followed by "spp."

Botanical Name	Common Name	Feb	March	April	May	June	July	Aug	Sept	Oct	Jan	
Trees & Shrubs												
Acer macrophyllum	bigleaf maple		greenish yellow	greenish yellow	greenish yellow	greenish yellow						
Arbutus menziesii	pacific madrone			white	white							
Arctostaphylos columbiana	hairy manzanita		pink	pink	pink							
Amelanchier alnifolia	serviceberry			white	white	white						
Baccharis pilularis	coyote brush						white	white	white	white		
Ceanothus thrysiflorus	blue blossom			blue	blue	blue						
Eriodictyon californicum	yerba santa				pale pink	pale pink						
Gaultheria shallon	salal		pink	pink	pink	pink	pink					
Heteromeles arbutifolia	toyon				white	white						
Lonicera involucrata	twinberry		yellow	yellow	yellow	yellow	yellow	yellow				
Menziesia ferruginea	mock-azalea				yellowish green	yellowish green	yellowish green					
Rhododendron macrophyllum	Pacific rhododendron			pink	pink	pink	pink					
Rhododendron occidentale	western azalea				white/pink	white/pink						
Rhamnus purshiana	cascara				greenish yellow	greenish yellow						
Ribes menziesii	canyon gooseberry	maroon	maroon	maroon								
Ribes sanguineum	red-flowering currant	pink	pink								pink	
Ribes bracteosum	stink currant				green							
Rosa gymnocarpa	wood rose			pink	pink	pink						
Rubus parviflorus	thimbleberry		pink	pink	pink	pink	pink	pink				
Rubus spectabilis	salmonberry		pinkish red	pinkish red	pinkish red	pinkish red						
Rubus ursinus	California blackberry			white	white	white						
Salix scouleriana	Scouler's willow			yellow	yellow	yellow						
Sambucus mexicana	blue elderberry				white	white						
Sambucus racemosa	red elderberry				white	white						
Vaccinium ovatum	black huckleberry		pink	pink	pink							
			Pe	rennial F	lowers							
Achillea millefolium	common yarrow				white	white	white					
Anaphalis margaritacea	pearly everlasting					white, yellow	white, yellow	white, yellow	white, yellow	white, yellow		

Botanical Name	Common Name	Feb	March	April	May	June	July	Aug	Sept	Oct	Jan
Aquilegia formosa	columbine				red	red	red	red			
Calypso bulbosa	calypso orchid		pink	pink	pink	pink	pink				
Clintonia andrewsiana	clintonia				pink	pink	pink				
Dichelostemma ida-maia	firecracker flower				red	red	red				
Diplacus aurantiacus	bush monkeyflower				orange	orange	orange				
Eriophyllum lanatum	wooly sunflower				yellow	yellow	yellow	yellow			
Fragaria chiloensis	beach strawberry		white	white	white	white	white	white			
Iris douglasiana	Douglas iris		blue to purple	blue to purple	blue to purple						
Lilium columbianum	Columbia lily						yellow- orange	yellow- orange			
Lilium pardalinum	leopard lily				orange to red	orange to red	orange to red				
Mahonia nervosa	oregon grape	yellow	yellow	yellow							
Mimulus dentatus	coastal monkeyflower				yellow						
Monardella villosa	coyote mint				purple	purple	purple	purple			
Pedicularis densiflora	Indian warrior		red	red							
Petasites palmatus	palmate-leaved coltsfoot	white	white	white							
Prunella vulgaris	self-heal						purple	purple	purple		
Scrophularia californica	California figwort		red	red	red	red	red				
Sidalcea malviflora ssp. patula	checkerbloom			pink to purple	pink to purple	pink to purple	pink to purple				
Sisyrinchium bellum	blue eyed grass	blue	blue	blue	blue	blue					blue
Spirea douglasii	Douglas spirea					pink	pink	pink	pink		
Stachys chamissonis	coast hedge nettle					purple to pink	purple to pink	purple to pink			
Trillium ovatum	wakerobin			white	white						
Viola adunca	western dog violet			violet	violet						
Viola sempervirens	redwood violet		yellow	yellow	yellow						
Vines											
Lathyrus vestitus var. ochropetalus	Pacific pea		lavender to white	lavender to white	lavender to white	lavender to white					
Lonicera hispidula	California honeysuckle					pink	pink	pink			
Vicia americana	American vetch				purple	purple	purple	purple			
			A	nnual Fl	owers						
Nemophila menziesii	baby blue eyes		sky blue	sky blue	sky blue	sky blue	sky blue				
Trifolium fucatum	bull clover			yellowish	yellowish	yellowish					



PLANTS THAT ATTRACT POLLINATORS FOR THE CALIFORNIA COASTAL STEPPE



The following chart lists plants that attract pollinators. It is not exhaustive, but provides guidance on where to start. Annuals, herbs, weeds, and cover crops provide food and shelter for pollinators, too.

Botanical Name	Common Name	Color	Height	Flower Season	Sun	Soil	Visitation by Pollinator
			Trees &	Shrubs			
Acer macrophyllum	bigleaf maple	greenish yellow	50-70′	March-June	sun to partial shade	moist	bees
Arbutus menziesii	pacific madrone	white	16-130′	April-May	sun to partial shade	dry	bees, hummingbirds
Arctostaphylos columbiana	hairy manzanita	white to pink	2.5-16.5′	March-May	sun to partial sun	well-drained, acidic	
Amelanchier alnifolia	serviceberry	white	3-26′	April-June	sun to partial shade	dry	bees
Baccharis pilularis	coyote brush	white	3-12'	July-October	sun	dry	bees, butterflies
Ceanothus thrysiflorus	blue blossom	blue	12-20′	April-June	partial shade	dry, well drained	bees
Eriodictyon californicum	yerba santa	white to pink	2-8′	May-June	sun	dry	
Gaultheria shallon	salal	white to pink	1.5-10′	March-July	shade to sun	moist, well drained	bees
Heteromeles arbutifolia	toyon	white	6-10′	May-June	sun to partial sun	moist, well drained	bees, hummingbirds
Lonicera involucrata	, tingi		3-8′	March- August	shade to sun	moist, well drained	butterflies, hummingbirds
Menziesia ferruginea			3.5-6.5′	May-July	shade to sun	moist, well drained, acidic	
Rhododendron macrophyllum	Pacific rhododendron	pink to rose	6-12′	April-July	sun to partial shade	moist, well drained	
Rhododendron occidentale	western azalea white with		8-10′	May-June	sun to partial shade	moist, well drained	
Rhamnus purshiana	cascara	greenish yellow	20-33'	May-June	shade to sun	shade to sun moist	
Ribes menziesii	canyon gooseberry	maroon	3-9'	Feb-April	sun	moist	
Ribes sanguineum	red-flowering currant	white, pink, or crimson	3-12′	Jan-March	shade to sun	moist, well drained	
Ribes bracteosum	stink currant	green	3-12′	May	sun	moist, well drained	
Rosa gymnocarpa	wood rose	pink	1-3′	April-June	shade to sun	dry to moist, well drained	
Rubus parviflorus	thimbleberry	white or pink	1.5-8′	March- August	sun to partial shade	dry to moist	
Rubus spectabilis	salmonberry	pinkish red	7-13′	March-June	shade to sun	moist, acidic	bees, hummingbirds
Rubus ursinus	California blackberry	white	2-3'	April-June	shade to sun	moist	
Salix scouleriana	Scouler's willow	yellow	6-35′	April-June	sun	moist	bees
Sambucus mexicana	blue elderberry	white	15-25′	May-June	sun	dry to moist, well drained	
Sambucus racemosa	red elderberry	white	2-20′	May-June	sun to partial shade	moist	bees, hummingbirds
Vaccinium ovatum	black huckleberry	pink	1.5-15′	March-May	shade to sun	dry to moist, acidic	bees
			Perennia	l Flowers			
Achillea millefolium	common yarrow	white	11-40"	May-July	sun to partial shade	dry	
Anaphalis margaritacea	pearly everlasting	white, yellow	1-3'	June-Oct	sun to partial shade	dry	butterflies







1	Botanical Name	Common Name	Color	Height	Flower Season	Sun	Soil	Visitation by Pollinator	
Ī	Aquilegia formosa	columbine	red	1-3′	May-Aug	sun to shade	dry to moist	hummingbirds	
ı	Calypso bulbosa	calypso orchid	pink	<1′	March-July	shade	moist, alkaline	bees	
ı	Clintonia andrewsiana	clintonia	pink	10"	May-July	shade	moist		
	Dichelostemma ida-maia	firecracker flower	red	12-18"	May-July	sun to partial sun	dry to moist, well drained	bees, butterflies	
	Diplacus aurantiacus	bush monkeyflower	orange	2-4'	May-July	sun to partial sun	dry to moist	butterflies, hummingbirds	
	Eriophyllum lanatum	wooly sunflower	yellow	4-18"	May-Aug	sun to partial shade	well drained		
	Fragaria chiloensis	beach strawberry	white	<1′	March-Aug	sun to partial shade	dry	bees	
	Iris douglasiana	Douglas iris	blue to purple	1-2'	March-May	sun to partial shade	dry to moist, acidic		
	Lilium columbianum	Columbia lily	yellow-orange	4.5′	July-Aug	sun to partial shade	moist, well drained	bees	
	Lilium pardalinum	leopard lily	orange to red	3-6′	May-July	partial shade	moist, well drained		
	Mahonia nervosa	oregon grape	yellow	2-3′	Feb-April	sun to shade	dry to moist	bees	
	Mimulus dentatus	coastal monkeyflower	yellow	1.5′	May	shade to sun	moist, well drained	hummingbirds	
	Monardella villosa	coyote mint	purple	<1′	May-Aug	sun to partial shade	dry to moist, well drained	butterflies	
	Pedicularis densiflora	Indian warrior	red	<1′	March-April	sun to partial shade	dry	bees, hummingbirds	
	Petasites palmatus	palmate-leaved coltsfoot	white	1′	Feb-April	sun to shade	moist		
	Prunella vulgaris	a vulgaris self-heal		6"	July-Sept	sun to partial shade	moist	bees	
	Scrophularia californica	California figwort	red	3-6′	March-July	sun to shade	dry to moist	bees, hummingbirds	
	Sidalcea malviflora ssp. patula	checkerbloom	pink to purple	6-24"	April-July	partial shade	moist		
	Sisyrinchium bellum	blue eyed grass	blue	1′	Jan-June	sun to partial shade	dry to moist		
	Spirea douglasii	Douglas spirea	pink	3-6′	June-Sept	sun	moist, well drained	butterflies	
	Stachys chamissonis	coast hedge nettle	purple to pink	2-3′	June-Aug	sun to partial shade	moist	hummingbirds	
	Trillium ovatum	wakerobin	white	1′	April-May	sun to shade	moist, well drained	beetles	
	Viola adunca	western dog violet	violet	4"	April-May	partial shade	moist, well drained	butterflies (Oregon silverspot-endangered)	
	Viola sempervirens	redwood violet	yellow	6-12"	March-May	partial shade	moist, well drained, acidic	butterflies	
Vines									
	Lathyrus vestitus var. ochropetalus	Pacific pea	lavender to white	1.5-6.5′	March-June	partial shade	semi-dry	bees, butterflies, hummingbirds	
	Lonicera hispidula	California honeysuckle	pink	6-20′	June-Aug	sun to partial shade	dry to moist	hummingbird	
	Vicia americana	American vetch	purple	30"	May-Aug	sun to shade	dry to moist		
				Annual	Flowers				
	Nemophila menziesii	baby blue eyes	sky blue	4-12"	March-July	sun	moist, well drained	bees	
	Trifolium fucatum	bull clover	yellowish	1′	April-June	sun	moist, well drained	bees	

HABITAT HINTS

FOR THE CALIFORNIA COASTAL STEPPE

	HABITA	T REQU	IREMENTS	FOR BEE-	POLLINA [.]	TED GARD	en flo	WERS A	ND CROI	PS	
	Bumble	Digger	Lg Carpenter	Sm Carpenter	Squash/ Gourd	Leafcutter	Mason	Sweat	Plasterer	Yellow- faced	Andrenid
					FLOWER	S					
Catalpa			Х								
Catnip	х	х					х				
Clover		х									Х
Columbine	х										
Cow parsley										х	
Goldenrod	х	х				Х		Х			
Impatiens	х										
Irises	х		Х								
Lavender	х	х	Х			Х					
Milkwort								Х			
Morning glory				Х							
Penstemon	х	х					х				
Passion flowers			Х								
Phacelia	х	х		Х		Х	х	Х	Х		Х
Potentilla										х	
Rose	х		Х				х	х		х	
Salvia	х	х	Х			Х	х				
Saxifrages								х		х	
Sorrel				Х							
Sunflowers	х	х	Х	Х		Х		х	х		Х
Violet								х			Х
Wild Mustard		х							х		
Willow catkins									Х		Х
					CROPS						
Almond	х						Х				Х
Apple							х				
Blueberry	х	Х									Х
Cherry							Х				Х
Eggplant	х		Х					Х			
Gooseberry	х										Х
Legumes	х	Х				Х		Х			
Water melon	х							Х			
Squash/ Pumpkins/ Gourds			Х		Х						
Tomatoes	х	Х	Х					Х			
Thyme	х	х					Х	Х		х	



HABITAT AND NESTING REQUIREMENTS:



Bumble Bees:

Abandoned mouse nests, other rodent burrows, upside down flower pots, under boards, and other human-made cavities. Colonies are founded by a queen in the spring and don't die out in the fall. New queens mate then and overwinter in a sort of hibernation. Bumble bees are usually active during the morning hours and forage at colder temperatures than honey bees, even flying in light rain.

Large carpenter bees:

Soft dead wood, poplar, cottonwood or willow trunks and limbs, structural timbers including redwood. Depending on the species, there may be one or two brood cycles per year. These bees can be active all day even in the hottest weather.

Digger bees:

Sandy soil, compacted soils, bank sides. Anthophorid bees (now in the Apidae) are usually active in the morning hours, but can be seen at other times.

Small carpenter bees:

Pithy stems including roses and blackberry canes. These bees are more active in the morning but can be found at other times.

Squash and Gourd bees:

Sandy soil, may nest in gardens (where pumpkins, squash and gourds are grown) or pathways. These bees are early risers and can be found in pumpkin patches before dawn. Males often sleep in the wilted flowers.

Leafcutter bees:

Pre-existing circular tunnels of various diameters in dead but sound wood created by emerging beetles, some nest in the ground. Leave dead limbs and trees to support not just pollinators but other wildlife. Leafcutter bees can be seen foraging throughout the day even in hot weather.

Mason bees:

Pre-existing tunnels, various diameters in dead wood made by emerging beetles, or human-made nesting substrates, drilled wood boards, paper soda straws inserted into cans attached to buildings. Mason bees are generally more active in the morning hours.

Sweat bees:

Bare ground, compacted soil, sunny areas not covered by vegetation. Like most bees, sweat bees forage for pollen earlier in the morning and then for nectar later.

Plasterer or cellophane bees:

Bare ground, banks or cliffs. Colletid bees can be active in the morning or later in the day.

Yellow-faced bees:

In dead stems. These bees are more active during morning hours.

Andrenid bees:

Sunny, bare ground, sand soil, under leaf litter or in soil in banksides and cliffs. These generally spring-active bees are most commonly seen on flowers during the morning when pollen and nectar resources are abundant.

"MONARCH
BUTTERFLIES
NEVER FAIL TO
CATCH THE
VISITOR'S EYE
AND ALWAYS
LEAD TO
A TEACHABLE
MOMENT."

-- LOGAN LEE, PRAIRIE SUPERVISOR MIDEWIN NATIONAL TALI GRASS PRAIRIE

A BASIC CHECKLIST

BECOME FAMILIAR WITH POLLINATORS IN YOUR LANDSCAPE.

- Watch for activity throughout the day and the seasons.
- Keep a simple notebook of when and what comes to your garden. NOTE: It is not necessary to identify each species when you first get started. Simply note if it is a bee that likes the yellow flower that blooms in the fall.
- Consult a local field guide or web site when you are ready to learn more details.

ADD NATIVE PLANTS TO ATTRACT MORE NATIVE POLLINATORS.

- **%** List the plants you currently have in your landscape.
- Determine when you need additional flowers to provide nectar and pollen throughout the growing season.
- Add plants that provide additional seasons of bloom, create variable heights for shelter, and attract the types of pollinators you want.
- Mon't forget to include host plants that provide food and shelter for larval development.
- Contact your local native plant society or extension agent for more help.

USE POLLINATOR FRIENDLY LANDSCAPE PRACTICES TO SUPPORT THE POLLINATORS YOU ATTRACT.

- W Use Integrated Pest Management Practices to address pest concerns.
- Tolerate a little mess leave dead snags and leaf litter, keep areas bare for ground nesting insects, and leave some weeds that provide food for pollinators.
- Provide safe access to clean water.

NOTICE THE CHANGES THAT YOU HAVE HELPED TO CREATE!



Many books, websites, and people were consulted to gather information for this guide. Use this list as a

BAILEY'S ECOREGION MAPS

starting point to learn more about

pollinators and plants in your area.

USDA Forest Service http://www.fs.fed.us/land/ ecosysmgmt/ecoregl_home.html

POLLINATION/POLLINATORS

Pollinator Partnership www.pollinator.org

Coevolution Institute www.coevolution.org

Natural Resources Conservation Service www.nrcs.usda.gov

North American Pollinator Protection Campaign www.nappc.org

USDA Forest Service www.fs.fed.us/wildflowers/pollinators/

Wild Farm Alliance www.wildfarmalliance.org

The Xerces Society www.xerces.org

Illinois Natural History Survey www.inhs.uiuc.edu

Buchmann, S.L. and G.P. Nabhan. 1997. *The Forgotten Pollinators* Island Press: Washington, DC.

Committee on the Status of Pollinators in North America. 2007. Status of Pollinators in North America The National Academies Press: Washington, DC.

NATIVE PLANTS

Plant Conservation Alliance www.nps.gov/plants

Seeds of Success www.nps.gov/plants/sos

Lady Bird Johnson Wildflower Center

www.wildflower.org/plants/

USDA Hardiness Zone Map www.usna.usda/Hardzone/

U.S. National Arboretum www.usna.usda.gov/Hardzone/ ushzmap.html

USDA, NRCS. 2007. The PLANTS Database www.plants.usda.gov, 19 July, 2007 National Plant Data Center, Baton Rouge, LA 70874-4490 USA

NATIVE BEES

National Sustainable Information Service

"Alternative Pollinators: Native Bees" by Lane Greer, NCAT Agriculture Specialist, Published 1999, ATTRA Publication #IP126 www.attra.ncat.org/attra-pub/ nativebee.html

Agriculture Research Service Plants Attractive to Native Bees table www.ars.usda.gov/Research/docs. htm?docid=12052

BUTTERFLIES AND MOTHS

Opler, Paul A., Harry Pavulaan, Ray E. Stanford, Michael Pogue, coordinators. 2006. Butterflies and Moths of North America. Bozeman, MT: NBII Mountain Prairie Information Node. www.butterfliesandmoths.org/ (Version 07192007)

Pyle, Robert Michael. 1981. National Audubon Society Field Guide to Butterflies. Alfred A. Knopf: New York, NY.

North American Buterfly Association www.naba.org

FEEDBACK

We need your help to create better guides for other parts of North America. Please e-mail your input to feedback@pollinator.org or fax to 415-362-3070.

- **%** How will you use this guide?
- Do you find the directions clear? If not, please tell us what is unclear.
- Is there any information you feel is missing from the guide?
- **%** Any other comments?

THANK YOU
FOR TAKING
THE TIME TO HELP!

























RESEARCH AND WRITING:

ELIZABETH L. LEY LARRY STRITCH, PH.D. GIL SOLTZ

EDITORIAL:

LAURIE DAVIES ADAMS AND LARRY STRITCH, PH.D.

PRODUCTION SUPERVISION:

GIL SOLTZ

DESIGN:

MARGUERITE MEYER

CONCEPT REVIEW:

American Farm Bureau Federation, Ron Gaskell

Bureau of Land Management, Peggy Olwell, Carol Spurrier, Mary Byrne, Mary Tisdale, Elizabeth Wooster

National Garden Association, Susanne DeJohn

Plant Conservation Alliance – Edward Fletcher, Jean Giblette, Mary Ann Lawler, Ron Smith

Smithsonian Institute, Department of Botany, Gary Krupnick, Ph.D.

USDA - CSREES, Greg Crosby, Ph.D., Leslie Gilbert, Ph.D.

USDA - Forest Service, David Pivorunas, Larry Stritch, Ph.D.

USDA - Natural Resource Conservation Service, Doug Holy,

Hilda Diaz-Soltero

USDOI - US Fish and Wildlife Service, Karen Anderson,

Don MacLean, Patricia DeAngelis, Ph.D.

USGS - Steve Hilburger, Elizabeth Sellers

PHOTO CONTRIBUTOR:

Marguerite Meyer

ILLUSTRATIONS:

Carolyn Vibbert

For a copy of this brochure, or for another region, visit www.pollinator.org

The Pollinator PartnershipTM/North American Pollinator Protection Campaign